# Ranking Programming Languages by Energy Efficiency

Rui Pereira<sup>a</sup>, Marco Couto<sup>a</sup>, Francisco Ribeiro<sup>a</sup>, Rui Rua<sup>a</sup>, Jácome Cunha<sup>b</sup>, João Paulo Fernandes<sup>c</sup>, João Saraiva<sup>a</sup>

<sup>a</sup>HASLab/INESC TEC & Universidade do Minho, Portugal
<sup>b</sup>Universidade do Minho & NOVA LINCS, Portugal
<sup>c</sup>CISUC & Universidade de Coimbra, Portugal

### Abstract

This paper compares a large set of programming languages regarding their efficiency, including from an energetic point-of-view. Indeed, we seek to establish and analyze different rankings for programming languages based on their energy efficiency. The goal of being able to rank languages with energy in mind is a recent one, and certainly deserves further studies.

We have taken 19 solutions to well defined programming problems, expressed in (up to) 27 programming languages, from well know repositories such as the Computer Language Benchmark Game and Rosetta Code. We have also built a framework to automatically, and systematically, run, measure and compare the efficiency of such solutions. Ultimately, it is based on such comparison that we propose a serious of efficiency rankings, based on multiple criteria.

Our results show interesting findings, such as, slower/faster languages consuming less/more energy, and how memory usage influences energy consumption. We also show how to use our results to provide software engineers support to decide which language to use when energy efficiency is a concern.

*Keywords:* Energy Efficiency, Programming Languages, Language Benchmarking, Green Software

### 1. Introduction

Software language engineering provides powerful techniques and tools to design, implement and evolve software languages. Such techniques aim at improving programmers productivity - by incorporating advanced features in the language design, like for instance powerful modular and type systems - and at efficiently execute such software - by developing, for example, aggressive compiler optimizations. Indeed, most techniques were developed with the main goal

Email addresses: ruipereira@di.uminho.pt (Rui Pereira), marco.l.couto@inesctec.pt (Marco Couto), fribeiro@di.uminho.pt (Francisco Ribeiro), rrua@di.uminho.pt (Rui Rua), jacome@di.uminho.pt (Jácome Cunha), jpf@dei.uc.pt (João Paulo Fernandes), jas@di.uminho.pt (João Saraiva)

of helping software developers in producing faster programs. In fact, in the last century *performance* in software languages was in almost all cases synonymous of *fast execution time* (embedded systems were probably the single exception).

In this century, this reality is quickly changing and software energy consumption is becoming a key concern for computer manufacturers, software language engineers, programmers, and even regular computer users. Nowadays, it is usual to see mobile phone users (which are powerful computers) avoiding using CPU intensive applications just to save battery/energy. While the concern on the computers' energy efficiency started by the hardware manufacturers, it quickly became a concern for software developers too [1]. In fact, this is a recent and intensive area of research where several techniques to analyze and optimize the energy consumption of software systems are being developed. Such techniques already provide knowledge on the energy efficiency of data structures [2, 3] and Android language [4], the energy impact of different programming practices both in mobile [5, 6, 7] and desktop applications [8, 9], the energy efficiency of applications within the same scope [10, 11], or even on how to predict energy consumption in several software systems [12, 13], among several other works.

An interesting question that frequently arises in the software energy efficiency area is whether a faster program is also an energy efficient program, or not. If the answer is yes, then optimizing a program for speed also means optimizing it for energy, and this is exactly what the compiler construction community has been hardly doing since the very beginning of software languages. However, energy consumption does not depends only on execution time, as shown in the equation  $E_{nergy} = T_{ime} \times P_{ower}$ . In fact, there are several research works showing different results regarding this subject [14, 15, 16, 17, 2, 18].

A similar question arises when comparing software languages: is a faster language, a greener one? Comparing software languages, however, is an extremely complex task, since the performance of a language is influenced by the quality of its compiler, virtual machine, garbage collector, available libraries, etc. Indeed, a software program may become faster by improving its source code, but also by "just" optimizing its libraries and/or its compiler.

In previous works [20, 33], we have made coherent and consistent efforts to assess and compare the performance of (a total of) 27 of the most widely used software languages. We considered (a total of) ten different programming problems that are expressed in each of the languages, following the exact same algorithm, as defined in the Computer Language Benchmark Game (CLBG) [19]. We compiled/executed such programs using the state-of-the-art compilers, virtual machines, interpreters, and libraries for each language. Afterwards, we analyzed the performance of the different implementation considering runtime performance, i.e., execution time and peak memory consumption, and energy consumption. Moreover, we analyzed those results according to the languages' execution type (compiled, virtual machine and interpreted), and programming paradigm (imperative, functional, object oriented, scripting) used. For each of the execution types and programming paradigms, we compiled a software language ranking according to each objective individually considered (e.g., time or energy consumption). We have also proposed global rankings for all the possible

combinations of objectives (e.g., time and energy consumption).

This paper extends our previous work in two fundamental ways.

First, we have considered an alternative dimension within our earlier ranking. Indeed, as one of the objectives we were considering peak memory usage, which did not prove to be correlated with memory energy consumption. Now, we are considering continuous memory usage as another possibility for analyzing memory behavior.

We have found a clear correlation between the memory energy consumption and the total memory used, where a lower/higher memory usage value leads to less/more energy being consumed. Since the opposite was observed for peak memory usage (i.e., almost no relation with memory energy), these results seem to indicate that it might be more energy efficient to store high amounts of memory at once and releasing it right afterwards than continuous memory usage throughout the execution.

Second, we re-apply the methodology that we have defined earlier in order to provide a complementary ranking that uses a code base other than the CLBG. Indeed, we consider a repository, Rosetta Code [30], of alternative solutions to programming problems that is maintained with the main goal of assisting programmers in understanding syntactic or semantic aspects of programming languages outside their domain of expertise. So, the solutions that are gathered have a clarity and pedagogical concern, which is essentially different when compared to CLBG, whose solutions are strictly performance-oriented. To propose this new ranking, we considered 9 tasks from Rosetta Code, and their solutions in (up to) the 27 programming languages that we have considered before.

With the proposition of a complementary ranking, we are interested in finding efficiency trends that confirm or contradict our earlier findings with respect to the efficiency of programming languages. This is aligned with our perspective that the insights provided by one ranking, if considered in isolation, are more subject to imprecise systematization, and indeed benefit from complementary perspectives provided by different rankings. We believe that this is actually an idea that generalizes to traditional rankings, e.g., when considering the prestigious of worldwide Universities, and the multiple rankings that attempt to analyze it.

In the definition of the new ranking, we observe that the C programming language continues to rank at the top, and that most languages are also ranked similarly as before. But we have also found significant differences, for example, for the Java programming language, which is ranked significantly below than before.

This paper is organized as follows: Section 2 exposes the detailed steps of our methodology to measure and compare energy efficiency in software languages; it also includes the ranking that we have obtained by applying such methodology to programs from the CLBG. In Section 3, we describe the complementary ranking that we have obtained when applying our methodology to programs from *Rosetta Code*. In Section 4 we discuss the threats that may affect the validity of the insights we are drawing. Section 5 presents the related work, and finally, in Section 6 we present the conclusions of our work.

### 2. Measuring Energy in Software Languages

The initial motivation and primary focus of this work is to understand the energy efficiency across various programming languages. This might seem like a simple task, but it is not as trivial as it sounds. To properly compare the energy efficiency between programming languages, we must obtain various comparable implementations with a good representation of different problems/solutions.

With this in mind, we begin by trying to answer the following research question:

• **RQ1**: Can we compare the energy efficiency of software languages? This will allow us to have results in which we can in fact compare the energy efficiency of popular programming languages. In having these results, we can also explore the relations between energy consumption, execution time, and memory usage.

The following subsections will detail the methodology used to answer this question, and the results we obtained.

### 2.1. The Computer Language Benchmarks Game

In order to obtain a comparable, representative and extensive set of programs written in many of the most popular and most widely used programming languages we have explored The Computer Language Benchmarks Game [19]. (CLBG).

The CLBG initiative includes a framework for running, testing and comparing implemented coherent solutions for a set of well-known, diverse programming problems. The overall motivation is to be able to compare solutions, within and between, different programming languages. While the perspectives for comparing solutions have originally essentially analyzed runtime performance, the fact is that CLBG has recently also been used in order to study the energy efficiency of software [17, 20, 4].

In its current stage, the CLBG has gathered solutions for 13 benchmark problems, such that solutions to each such problem must respect a given algorithm and specific implementation guidelines. Solutions to each problem are expressed in, at most, 28 different programming languages.

The complete list of benchmark problems in the CLBG covers different computing problems, as described in Table 1. Additionally, the complete list of programming languages in the CLBG is shown in Table 2, sorted by their paradigms.

### 2.2. Design and Execution

Our case study to analyze the energy efficiency of software languages is based on the CLBG.

From the 28 languages considered in the CLBG, we excluded *Smalltalk* since the compiler for that language is proprietary. Also, for comparability, we have discarded benchmark problems whose language coverage is below the threshold of 80%. By language coverage we mean, for each benchmark problem,

Table 1: CLBG corpus of programs.

Benchmark	Description	Input
n-body	Double precision N-body simulation	50M
fannkuch- redux	Indexed access to tiny integer sequence	
spectral- norm	Eigenvalue using the power method	5,500
mandelbrot	Generate Mandelbrot set portable bitmap file	16,000
pidigits	Streaming arbitrary precision arithmetic	10,000
regex-redux	Match DNA 8mers and substitute magic patterns	fasta output
fasta	Generate and write random DNA sequences	25M
k-nucleotide	Hashtable update and k-nucleotide strings	fasta output
reverse-	Read DNA sequences, write their reverse-complement	fasta output
binary-trees	Allocate, traverse and deallocate many binary trees	21
chameneos- redux	Symmetrical thread rendezvous requests	6M
meteor- contest	Search for solutions to shape packing puzzle	2,098
thread-ring	Switch from thread to thread passing one token	50M

the percentage of programming languages (out of 27) in which solutions for it are available. This criteria excluded chameneos-redux, meteor-contest and thread-ring from our study.

We then gathered the most efficient (i.e. fastest) version of the source code in each of the remaining 10 benchmark problems, for all the 27 considered programming languages.

The CLBG documentation also provides information about the specific compiler/runner version used for each language, as well as the compilation/execution options considered (for example, optimization flags at compile/run time). We strictly followed those instructions and installed the correct compiler versions, and also ensured that each solution was compiled/executed with the same options used in the CLBG. Once we had the correct compiler and benchmark solutions for each language, we tested each one individually to make sure that we could execute it with no errors and that the output was the expected one.

The next step was to gather the information about energy consumption, execution time and peak memory usage for each of the compilable and executable solutions in each language. It is to be noted that the CLBG already

Table 2: Languages sorted by paradigm

Paradigm	Languages
Functional	Erlang, F#, Haskell, Lisp, Ocaml,
runctional	Perl, Racket, Ruby, Rust;
Imperative	Ada, C, C++, F#, Fortran, Go,
Imperative	Ocaml, Pascal, Rust;
	Ada, C++, C#, Chapel, Dart,
Object-	F#, Java, JavaScript, Ocaml, Perl,
Oriented	PHP, Python, Racket, Rust,
	Smalltalk, Swift, TypeScript;
	Dart, Hack, JavaScript, JRuby,
Scripting	Lua, Perl, PHP, Python, Ruby,
	TypeScript;

contains measured information on both the execution time and peak memory usage. We measured both not only to check the consistency of our results against the CLBG, but also since different hardware specifications would bring about different results. For measuring the energy consumption, we used Intel's Running Average Power Limit (RAPL) tool [21], which is capable of providing accurate energy estimates at a very fine-grained level, as it has already been proven [22, 23]. Also, the current version of RAPL allows it to be invoked from any program written in C and Java (through jRAPL [24]).

In order to properly compare the languages, we needed to collect the energy consumed by a single execution of a specific solution. In order to do this, we used the system function call in C, which executes the string values which are given as arguments; in our case, the command necessary to run a benchmark solution (for example, the binary-trees solution written in Python is executed by writing the command /usr/bin/python binarytrees.py 21).

The energy consumption of a solution will then be the energy consumed by the system call, which we measured using RAPL function calls. The overall process (i.e., the workflow of our energy measuring framework <sup>1</sup>) is described in Listing 1.

```
for (i = 0 ; i < N ; i++){
   time_before = getTime(...);
   //performs initial energy measurement
   rapl_before(...);

   //executes the program
   system(command);

   //computes the difference between
   //this measurement and the initial one
   rapl_after(...);
   time_elapsed = getTime(...) - time_before;
   ...
}</pre>
```

 $<sup>^1\</sup>mathrm{The}$  measuring framework and the complete set of results are publicly available at https://sites.google.com/view/energy-efficiency-languages

•••

Listing 1: Overall process of the energy measuring framework.

In order to ensure that the overhead from our measuring framework, using the system function, is negligible or non-existing when compared to actually measuring with RAPL inside a program's source code, we design a simple experiment. It consisted of measuring the energy consumption inside of both a C and Java language solution, using RAPL and jRAPL respectively, and comparing the results to the measurements from our C language energy measuring framework. We found the resulting differences to be insignificant, and therefore negligible, thus we conclude that we could use this framework without having to worry about imprecisions in the energy measurements.

Also, we chose to measure the energy consumption and the execution time of a solution together, since the overhead will be the same for every measurement, and so this should not affect the obtained values.

The memory usage of a solution was gathered using the time tool, available in Unix-based systems. This tool runs a given program, and summarizes the system resources used by that program, which includes the peak of memory usage.

Each benchmark solution was executed and measured 10 times, in order to obtain 10 energy consumption and execution time samples. We did so to reduce the impact of cold starts and cache effects, and to be able to analyze the measurements' consistency and avoid outliers. We followed the same approach when gathering results for memory usage.

For some benchmark problems, we could not obtain any results for certain programming languages. In some cases, there was no source code available for the benchmark problem (i.e., no implementation was provided in a concrete language which reflects a language coverage below 100%).<sup>2</sup>

In other cases, the code was indeed provided but either the code itself was already buggy or failing to compile or execute, as documented in CLBG, or, in spite of our best efforts, we could not execute it, e.g., due to missing libraries <sup>2</sup>. From now on, for each benchmark problem, we will refer as its execution coverage to the percentage of (best) solutions for it that we were actually able to successfully execute.

All studies were conducted on a desktop with the following specifications: Linux Ubuntu Server 16.10 operating system, kernel version 4.8.0-22-generic, with 16GB of RAM, a Haswell Intel(R) Core(TM) i5-4460 CPU @ 3.20GHz.

### 2.3. Results

The results from our study are partially shown in this section, with the remainder shown in the online appendix for this paper <sup>1</sup>. Table 3, and the left most tables under *Results - A. Data Tables* in the appendix, contains the measured data from different benchmark solutions. We only show the results

<sup>&</sup>lt;sup>2</sup>In these cases, we will include an n.a. indication when presenting their results.

for binary-trees, fannkuch-redux, and fasta within the paper, which are the first 3 ordered alphabetically. Each row in a table represents one of the 27 programming languages which were measured.

The 4 rightmost columns, from left to right, represent the average values for the *Energy* consumed (Joules), *Time* of execution (milliseconds), *Ratio* between Energy and Time, and the amount of peak memory usage in *Mb*. The *Energy* value is the sum of CPU and DRAM energy consumption. Additionally, the *Ratio* can also be seen as the average Power, expressed in Kilowatts (kW). The rows are ordered according to the programming language's energy consumption, from lowest to highest. Finally, the right most tables under *Results - A. Data Tables* contain the standard deviation and average values for our measured CPU, DRAM, and Time, allowing us to understand the variance.

The first column states the name of the programming languages, preceded by either a (c), (i), or (v) classifying them as either a compiled, interpreted, or virtual-machine language, respectively. In some cases, the programming language name will be followed with a  $\uparrow_x/\downarrow_y$  and/or  $\uparrow_x/\Downarrow_y$  symbol. The first set of arrows indicates that the language would go up by x positions  $(\uparrow_x)$  or down by y positions  $(\downarrow_y)$  if ordered by execution time. For example in Table 3, for the fasta benchmark, Fortran is the second most energy efficient language, but falls off 6 positions down if ordered by execution time. The second set of arrows states that the language would go up by x positions  $(\uparrow_x)$  or down by y positions  $(\Downarrow_y)$  if ordered according to their peak memory usage. Looking at the same example benchmark, Rust, while the most energy efficient, would drop 9 positions if ordered by peak memory usage.

Table 4 shows the global results (on average) for *Energy, Time*, and *Mb* normalized to the most efficient language in that category. Since the pidigits benchmark solutions only contained less than half of the languages covered, we did not consider this one for the global results. The base values are as follows: *Energy* for C is 57.86J, *Time* for C is 2019.26ms, and *Mb* for Pascal is 65.96Mb. For instance, Lisp, on average, consumes 2.27x more energy (131.34J) than C, while taking 2.44x more time to execute (4926.99ms), and 1.92x more memory (126.64Mb) needed when compared to Pascal.

To better visualize and interpret the data, we also generated two different sets of graphical data for each of the benchmarks. The first set, Figures 1-3 and the left most figures under Results - C. Energy and Time Graphs in the appendix, contains the results of each language for a benchmark, consisting of three joint parts: a bar chart, a line chart, and a scatter plot. The bars represent the energy consumed by the languages, with the CPU energy consumption on the bottom half in blue dotted bars and DRAM energy consumption on the top half in orange solid bars, and the left y-axis representing the average Joules. The execution time is represented by the line chart, with the right y-axis representing average time in milliseconds. The joining of these two charts allow us to better understand the relationship between energy and time. Finally, a scatter plot on top of both represents the ratio between energy consumed and execution time. The ratio plot allows us to understand if the relationship between energy and time is consistent across languages. A variation in these values indicates that

energy consumed is not directly proportional to time, but dependent on the language and/or benchmark solution.

The second set, Figures 4-6 and the right most figures under *Results - C. Energy and Time Graphs* in the appendix, consists of two parts: a bar chart, and a line chart. The blue bars represent the DRAM's energy consumption for each of the languages, with the left y-axis representing the average Joules. The orange line chart represents the peak memory usage for each language, with the right y-axis representing the average Mb. The joining of these two allows us to look at the relation between DRAM energy consumption and the peak memory usage for each language in each benchmark.

By turning to the CLBG, we were able to use a large set of software programming languages which solve various different programming problems with similar solutions. This allowed us to obtain a comparable, representative, and extensive set of programs, written in several of the most popular languages, along with the compilation/execution options, and compiler versions. With these joined together with our energy measurement framework, which uses the accurate Intel RAPL tool, we were able to measure, analyze, and compare the energy consumption, and in turn the energy efficiency, of software languages, thus answering RQ1 as shown with our results. Additionally, we were also able to measure the execution time and peak memory usage which allowed us to analyze how these two relate with energy consumption. The analysis and discussion of our results is shown in the next section.

### 2.4. Analysis and Discussion

In this section we will present an analysis and discussion on the results of our study. While our main focus is on understanding the energy efficiency in languages, we will also try to understand how energy, time, and memory relate. Additionally, in this section we will try to answer the following three research questions, each with their own designated subsection.

- RQ2: Is the faster language always the most energy efficient? Properly understanding this will not only address if energy efficiency is purely a performance problem, but also allow developers to have a greater understanding of how energy and time relates in a language, and between languages.
- **RQ3**: How does peak usage relate to energy consumption? Insight on how peak memory usage affects energy consumption will allow developers to better understand how to manage memory if their concern is energy consumption.
- RQ4: Can we automatically decide what is the best programming language considering energy, time, and memory usage? Often times developers are concerned with more than one (possibly limited) resource. For example, both energy and time, time and memory space, energy and memory space or all three. Analyzing these trade-offs will allow developers to know which programming languages are best in a given scenarios.

Table 3: Results for binary-trees, fannkuch-redux, and fasta

binary-trees					[	fa	nnkuch-red	ux		
	Energy	Time	Ratio	Mb	Ī		Energy	Time	Ratio	Mb
(c) C	39.80	1125	0.035	131	ľ	(c) C ↓2	215.92	6076	0.036	2
(c) C++	41.23	1129	0.037	132		(c) C++ ↑1	219.89	6123	0.036	1
(c) Rust ↓2	49.07	1263	0.039	180		(c) Rust ↓11	238.30	6628	0.036	16
(c) Fortran ↑1	69.82	2112	0.033	133		(c) Swift ↓5	243.81	6712	0.036	7
(c) Ada ↓1	95.02	2822	0.034	197		(c) Ada ↓2	264.98	7351	0.036	4
(c) Ocaml $\downarrow_1  \uparrow_2$	100.74	3525	0.029	148		(c) Ocaml $\downarrow_1$	277.27	7895	0.035	3
(v) Java ↑ <sub>1</sub> ↓ ↓ <sub>16</sub>	111.84	3306	0.034	1120		(c) Chapel $\uparrow_1 \downarrow_{18}$	285.39	7853	0.036	53
(v) Lisp ↓ <sub>3</sub> ↓ <sub>3</sub>	149.55	10570	0.014	373		(v) Lisp $\downarrow_3$ $\downarrow_{15}$	309.02	9154	0.034	43
(v) Racket $\downarrow_4  \Downarrow_6$	155.81	11261	0.014	467		(v) Java $\uparrow_1  \downarrow_{13}$	311.38	8241	0.038	35
(i) Hack ↑2 ↓ \$\psi_9\$	156.71	4497	0.035	502		(c) Fortran $\downarrow_1$	316.50	8665	0.037	12
(v) $C \# \downarrow_1  \downarrow_1$	189.74	10797	0.018	427		(c) Go ↑ <sub>2</sub> ↑ <sub>7</sub>	318.51	8487	0.038	2
(v) F# ↓3 ↓1	207.13	15637	0.013	432		(c) Pascal ↑10	343.55	9807	0.035	2
(c) Pascal ↓ <sub>3</sub> ↑ <sub>5</sub>	214.64	16079	0.013	256		(v) F# $\downarrow_1$ $\downarrow_7$	395.03	10950	0.036	34
(c) Chapel $\uparrow_5$ $\uparrow_4$	237.29	7265	0.033	335		(v) C# ↑ <sub>1</sub> ↓ <sub>5</sub>	399.33	10840	0.037	29
(v) Erlang ↑ <sub>5</sub> ↑ <sub>1</sub>	266.14	7327	0.036	433		(i) JavaScript $\downarrow_1  \downarrow_2$	413.90	33663	0.012	26
(c) Haskell $\uparrow_2 \downarrow \downarrow_2$	270.15	11582	0.023	494		(c) Haskell ↑1 ↑18	433.68	14666	0.030	7
(i) Dart $\downarrow_1$ $\uparrow_1$	290.27	17197	0.017	475		(i) Dart ↓ <sub>7</sub>	487.29	38678	0.013	46
(i) JavaScript $\downarrow_2  \Downarrow_4$	312.14	21349	0.015	916		(v) Racket ↑3	1,941.53	43680	0.044	18
(i) TypeScript $\downarrow_2  \downarrow_2$	315.10	21686	0.015	915		(v) Erlang ↑3	4,148.38	101839	0.041	18
(c) Go ↑ <sub>3</sub> ↑ <sub>13</sub>	636.71	16292	0.039	228		(i) Hack ↓6	5,286.77	115490	0.046	119
(i) Jruby $\uparrow_2 \downarrow \downarrow_3$	720.53	19276	0.037	1671		(i) PHP	5,731.88	125975	0.046	34
(i) Ruby ↑5	855.12	26634	0.032	482		(i) TypeScript ↓4 ↑4	6,898.48	516541	0.013	26
(i) PHP ↑3	1,397.51	42316	0.033	786		(i) Jruby $\uparrow_1  \Downarrow_4$	7,819.03	219148	0.036	669
(i) Python ↑15	1,793.46	45003	0.040	275		(i) Lua ↓3 119	8,277.87	635023	0.013	2
(i) Lua ↓1	2,452.04	209217	0.012	1961		(i) Perl $\uparrow_2$ $\uparrow_{12}$	11,133.49	249418	0.045	12
(i) Perl ↑ <sub>1</sub>	3,542.20	96097	0.037	2148		(i) Python $\uparrow_2$ $\uparrow_{14}$	12,784.09	279544	0.046	12
(c) Swift		n.e.				(i) Ruby ↑2 ↑17	14,064.98	315583	0.045	8

	fasta			
	Energy	Time	Ratio	Mb
(c) Rust ↓9	26.15	931	0.028	16
(c) Fortran ↓ <sub>6</sub>	27.62	1661	0.017	1
(c) C ↑ <sub>1</sub> ↓ ↓ <sub>1</sub>	27.64	973	0.028	3
(c) C++ ↑ <sub>1</sub> ↓ <sub>2</sub>	34.88	1164	0.030	4
(v) Java $\uparrow_1  \downarrow_{12}$	35.86	1249	0.029	41
(c) Swift ↓9	37.06	1405	0.026	31
(c) Go ↓2	40.45	1838	0.022	4
(c) Ada ↓2 ↑↑3	40.45	2765	0.015	3
(c) Ocaml $\downarrow_2  \downarrow_{15}$	40.78	3171	0.013	201
(c) Chapel $\uparrow_5 \downarrow_{10}$	40.88	1379	0.030	53
(v) C# ↑4 ↓5	45.35	1549	0.029	35
(i) Dart ↓6	63.61	4787	0.013	49
(i) JavaScript ↓1	64.84	5098	0.013	30
(c) Pascal $\downarrow_1 \uparrow_{13}$	68.63	5478	0.013	0
(i) TypeScript $\downarrow_2$ $\downarrow_{10}$	82.72	6909	0.012	271
(v) F# ↑2 ↑3	93.11	5360	0.017	27
(v) Racket $\downarrow_1 \uparrow_5$	120.90	8255	0.015	21
(c) Haskell ↑2 ↓8	205.52	5728	0.036	446
(v) Lisp ↓2	231.49	15763	0.015	75
(i) Hack ↓3	237.70	17203	0.014	120
(i) Lua ↑18	347.37	24617	0.014	3
(i) PHP ↓ <sub>1</sub> ↑↑13	430.73	29508	0.015	14
(v) Erlang $\uparrow_1$ $\uparrow_{12}$	477.81	27852	0.017	18
(i) Ruby ↓ <sub>1</sub> ↑↑ <sub>2</sub>	852.30	61216	0.014	104
(i) JRuby $\uparrow_1  \downarrow_2$	912.93	49509	0.018	705
(i) Python ↓ <sub>1</sub> ↑↑ <sub>18</sub>	1,061.41	74111	0.014	9
(i) Perl ↑ <sub>1</sub> ↑ <sub>8</sub>	2,684.33	61463	0.044	53

## 2.4.1. Is Faster, Greener?

A very common misconception when analyzing energy consumption in software is that it will behave in the same way execution time does. In other words,

Table 4: Normalized global results for Energy, Time, and Memory

	Total							
	Energy		Time		Mb			
(c) C	1.00	(c) C	1.00	(c) Pascal	1.00			
(c) Rust	1.03	(c) Rust	1.04	(c) Go	1.05			
(c) C++	1.34	(c) C++	1.56	(c) C	1.17			
(c) Ada	1.70	(c) Ada	1.85	(c) Fortran	1.24			
(v) Java	1.98	(v) Java	1.89	(c) C++	1.34			
(c) Pascal	2.14	(c) Chapel	2.14	(c) Ada	1.47			
(c) Chapel	2.18	(c) Go	2.83	(c) Rust	1.54			
(v) Lisp	2.27	(c) Pascal	3.02	(v) Lisp	1.92			
(c) Ocaml	2.40	(c) Ocaml	3.09	(c) Haskell	2.45			
(c) Fortran	2.52	(v) C#	3.14	(i) PHP	2.57			
(c) Swift	2.79	(v) Lisp	3.40	(c) Swift	2.71			
(c) Haskell	3.10	(c) Haskell	3.55	(i) Python	2.80			
(v) C#	3.14	(c) Swift	4.20	(c) Ocaml	2.82			
(c) Go	3.23	(c) Fortran	4.20	(v) C#	2.85			
(i) Dart	3.83	(v) F#	6.30	(i) Hack	3.34			
(v) F#	4.13	(i) JavaScript	6.52	(v) Racket	3.52			
(i) JavaScript	4.45	(i) Dart	6.67	(i) Ruby	3.97			
(v) Racket	7.91	(v) Racket	11.27	(c) Chapel	4.00			
(i) TypeScript	21.50	(i) Hack	26.99	(v) F#	4.25			
(i) Hack	24.02	(i) PHP	27.64	(i) JavaScript	4.59			
(i) PHP	29.30	(v) Erlang	36.71	(i) TypeScript	4.69			
(v) Erlang	42.23	(i) Jruby	43.44	(v) Java	6.01			
(i) Lua	45.98	(i) TypeScript	46.20	(i) Perl	6.62			
(i) Jruby	46.54	(i) Ruby	59.34	(i) Lua	6.72			
(i) Ruby	69.91	(i) Perl	65.79	(v) Erlang	7.20			
(i) Python	75.88	(i) Python	71.90	(i) Dart	8.64			
(i) Perl	79.58	(i) Lua	82.91	(i) Jruby	19.84			

reducing the execution time of a program would bring about the same amount of energy reduction. In fact, the Energy equation, Energy (J) = Power (W) x Time(s), indicates that reducing time implies a reduction in the energy consumed. However, the Power variable of the equation, which cannot be assumed as a constant, also has an impact on the energy. Therefore, conclusions regarding this issue diverge sometimes, where some works do support that energy and time are directly related [14], and the opposite was also observed [17, 15, 16].

The data presented in the aforementioned tables and figures lets us draw an interesting set of observations regarding the efficiency of software languages when considering both energy consumption and execution time. Much like [18] and [2], we observed different behaviors for energy consumption and execution time in different languages and tests.

By observing the data in Table 4, we can see that the C language is, overall, the fastest and most energy efficient. Nevertheless, in some specific benchmarks there are more efficient solutions (for example, in the fasta benchmark it is the third most energy efficient and second fastest).

Execution time behaves differently when compared to energy efficiency. The results for the 3 benchmarks presented in Table 3 (and the remainder shown in the appendix) show several scenarios where a certain language energy consumption rank differs from the execution time rank (as the arrows in the first column indicate). In the fasta benchmark, for example, the Fortran language is second most energy efficient, while dropping 6 positions when it comes to

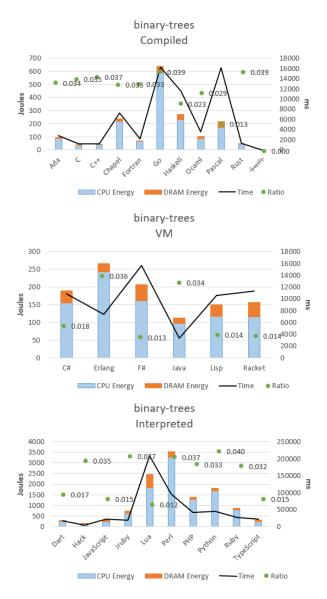


Figure 1: Energy and time graphical data for binary-trees

execution time. Moreover, by observing the *Ratio* values in Figures 1 to 3 (and the remainder in the appendix under *Results - C. Energy and Time Graphs*), we clearly see a substantial variation between languages. This means that the average power is not constant, which further strengthens the previous point. With this variation, we can have languages with very similar energy consumptions and completely different execution times, as is the case of languages Pascal

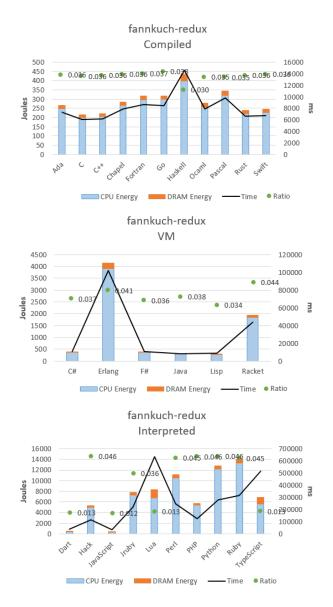


Figure 2: Energy and time graphical data for fannkuch-redux

and Chapel in the binary trees benchmark, which energy consumption differ roughly by 10% in favor of Pascal, while Chapel takes about 55% less time to execute.

Compiled languages tend to be, as expected, the fastest and most energy efficient ones. On average, compiled languages consumed 120J to execute the solutions, while for virtual machine and interpreted languages this value was

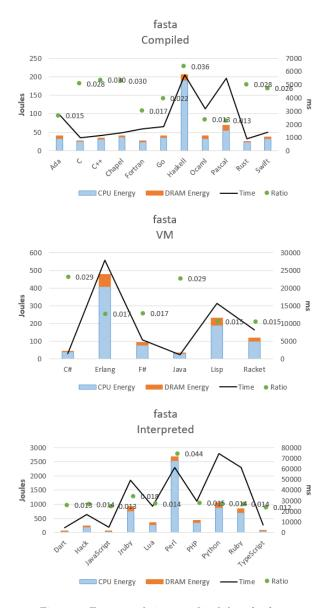


Figure 3: Energy and time graphical data for fasta

576J and 2365J, respectively. This tendency can also be observed for execution time, since compiled languages took 5103ms, virtual machine languages took 20623ms, and interpreted languages took 87614ms (on average). Grouped by the different paradigms, the imperative languages consumed and took on average 125J and 5585ms, the object-oriented consumed 879J and spent 32965ms, the functional consumed 1367J and spent 42740ms and the scripting languages

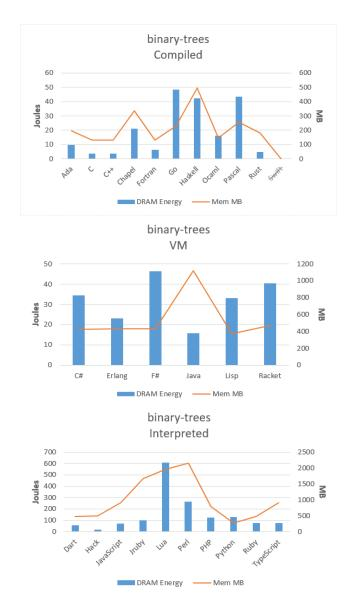


Figure 4: Energy and memory graphical data for binary-trees

### consumed 2320J and spent 88322ms.

Moreover, the top 5 languages that need less energy and time to execute the solutions are: C (57J, 2019ms), Rust (59J, 2103ms), C++ (77J, 3155ms), Ada (98J, 3740ms), and Java (114J, 3821ms); of these, only Java is not compiled. As expected, the bottom 5 languages are all interpreted: Perl (4604J), Python (4390J), Ruby (4045J), JRuby (2693J), and Lua (2660Js) for energy;

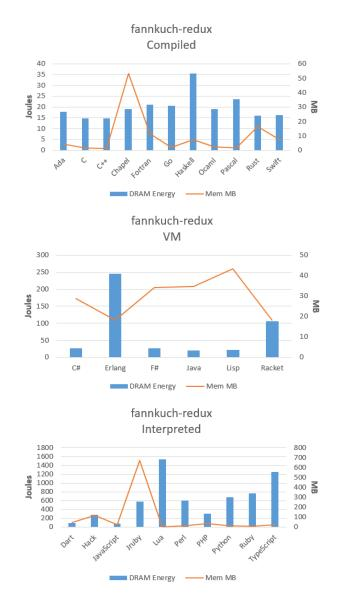


Figure 5: Energy and memory graphical data for fannkuch-redux

Lua (167416ms), Python (145178ms), Perl (132856ms), Ruby (119832ms), and TypeScript (93292ms) for time.

The CPU-based energy consumption always represents the majority of the energy consumed. On average, for the compiled languages, this value represents 88.94% of the energy consumed, being the remaining portion assigned to DRAM. This value is very similar for virtual machine (88.94%) and interpreted languages

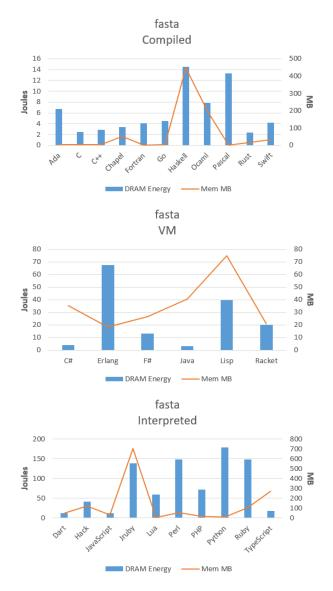


Figure 6: Energy and memory graphical data for fasta

(87.98%). While, as explained in the last point, the overall average consumption for these 3 language types is very different, the ratio between CPU and DRAM based energy consumption seems to generally maintain the same proportion. This might indicate that optimizing a program to reduce the CPU-based energy consumption will also decrease the DRAM-based energy consumption. However, it is interesting to notice that this value varies more for interpreted languages (min of 81.57%, max of 92.90%) when compared to compiled (min of 85.27%,

max of 91.75%) or virtual machine languages (min of 86.10%, max of 92.43%).

With these results, we can try to answer the question raised in **RQ2**: Is the faster language always the most energy efficient? By looking solely at the overall results, shown in Table 4, we can see that the top 5 most energy efficient languages keep their rank when they are sorted by execution time and with very small differences in both energy and time values. This does not come as a surprise, since in 9 out of 10 benchmark problems, the fastest and most energy efficient programming language was one of the top 3. Additionally, it is common knowledge that these top 3 language (C,C++, and Rust) are known to be heavily optimized and efficient for execution performance, as our data also shows. Thus, as time influences energy, we had hypothesized that these languages would also produce efficient energy consumptions as they have a large advantage in one of the variables influencing energy, even if they consumed more power on average.

Nevertheless, if we look at the remaining languages in Table 4, we can see that only 4 languages maintain the same energy and time rank (OCaml, Haskel, Racket, and Python), while the remainder are completely shuffled. Additionally, looking at individual benchmarks we see many cases where there is a different order for energy and time.

Moreover, the tables in *Results - A. Data Tables* in the appendix also allows us to understand that this question does not have a concrete and ultimate answer. Although the most energy efficient language in each benchmark is almost always the fastest one, the fact is that there is no language which is consistently better than the others. This allows us to conclude that the situation on which a language is going to be used is a core aspect to determine if that language is the most energy efficient option. For example, in the regex-redux benchmark, which manipulates strings using regular expressions, interpreted languages seem to be an energy efficient choice (TypeScript, JavaScript and PHP, all interpreted, are in the top 5), although they tend to be not very energy efficient in other scenarios. Thus, the answer for RQ2 is: No, a faster language is not always the most energy efficient.

### 2.4.2. Memory Usage

How does memory usage affect the memory's energy consumption? To answer this question, we calculated for each language the average peak value, considering the solutions each language had. The top 5 languages, also presented in Table 4, with the lowest value were: Pascal (66 Mb), Go (69 Mb), C (77 Mb), Fortran (82 Mb), and C++ (88 Mb); these are all compiled languages. The bottom 5 languages were: JRuby (1,309 Mb), Dart (570 Mb), Erlang (475 Mb), Lua (444 Mb), and Perl (437 Mb); of these, only Erlang is not an interpreted language.

On average, the peak memory usage of compiled languages was 125 Mb, or the virtual machine languages was 285 Mb, and for the interpreted was 426 Mb. If sorted by their programming paradigm, the imperative languages had a peak of 116 Mb, the object-oriented 249Mb, the functional 251Mb, and finally the scripting had 421 Mb.

Additionally, the top 5 languages with the least amount of DRAM energy used (on average) were: C (5 J), Rust (6 J), C++ (8 J), Ada (10 J), and Java (11 J); of these, only Java is not a compiled language. The bottom 5 languages were: Lua (430 J), JRuby (383 J), Python (356 J), Perl (327 J), and Ruby (295 J); all are interpreted languages. On average, the compiled languages consumed 14J, the virtual machine languages consumed 52 J, and the interpreted languages consumed 236 J.

Looking at the visual data from Figures 4-6, and the right most figures under Results - C. Energy and Time Graphs in the appendix, one can quickly see that there does not seem to be a consistent correlation between the DRAM energy consumption and the peak memory usage. To verify this, we first tested both the DRAM energy consumption and peak memory usage for normality using the Shapiro-Wilk [25] test. As the data is not normally distributed, we calculated the Spearman [26] rank-order correlation coefficient. The result was a Spearman  $\rho$  value equal to 0.2091, meaning it is between no linear relationship ( $\rho = 0$ ) and a weak uphill positive relationship ( $\rho = 0.3$ ).

While we did expect the possibility of little correlation between the DRAM's energy consumption and peak memory usage, we were surprised that the relationship is almost non-existent. Thus, answering the first part of **RQ3**, this indicates that the DRAM's energy consumption has very little to do with how much memory is saved at a given point, but possibly more of how it is used.

### 2.4.3. Continuous Memory Usage

Since there was no apparent relation between DRAM's energy consumption and peak memory usage, we decided to turn our attentions towards the other way of analyzing memory behavior, which is continuous memory usage.

• RQ3.5: How does total memory usage relate to energy consumption? We looked at how peak memory usage has almost no statistical effect on the DRAM's energy consumption. Thus, looking at the other side of memory usage, in this case total memory usage over the program's execution, can help us better understand this relationship.

The experiment methodology was the same as the one performed for peak memory usage analysis. For each language, we executed every solution while keeping track of the total amount of memory used. We used the Python memory\_profiler <sup>3</sup> library to obtain the values, and afterwards we calculated, for each language, the average of all solutions. Table 5 summarizes the results of the experiment, by showing the relation between DRAM energy consumption and total memory usage.

The average values presented in the table, and most importantly the order in which the languages appear, gives as a clear first impression that the DRAM's energy consumption relates differently with peak memory usage and continuous

<sup>&</sup>lt;sup>3</sup>Python memory profiler page: https://pypi.org/project/memory\_profiler/.

Table 5: Results for DRAM Energy Consumption and Total Memory

	DRAM Joules	Peak MB	Total MB
(c) C	5.28	77	626
(c) Rust	5.70	102	1087
(c) C++	8.54	88	2274
(c) Ada	10.00	97	3020
(c) Pascal	15.24	66	3046
(v) Erlang	205.36	475	5457
(c) Go	15.49	69	5797
(v) Lisp	23.84	127	7544
(c) Haskell	22.40	162	8126
(c) Chapel	12.37	264	10513
(c) Fortran	24.16	82	10715
(v) Java	12.89	397	13935
(v) C#	18.62	188	14351
(c) Swift	25.72	179	23102
(v) F#	35.28	280	30218
(i) Dart	36.24	570	33891
(c) OCaml	19.62	186	36839
(v) Racket	63.29	232	38921
(i) TypeScript	272.30	309	52967
(i) JavaScript	42.70	303	88831
(i) Python	358.75	185	116265
(i) PHP	155.13	169	188136
(i) Hack	133.88	221	194589
(i) Ruby	353.00	262	203864
(i) Perl	326.82	437	255738
(i) Lua	487.50	444	690087
(i) JRuby	383.85	1309	890144

memory usage. In the previous section, we saw that the top 5 languages with lowest peak memory usage were Pascal, Go, C, Fortran, and C++. For continuous memory usage, the top 5 less consuming languages are C (626 Mb), Rust (1,087 Mb), C++ (2,274 Mb), Ada (3,020 Mb), and Pascal (3,046 Mb). In fact, almost every other language switches places from one ranking to another.

In order to test if there is a correlation between DRAM energy consumption and continuous memory usage, we repeated the statistical test performed for peak memory usage. Once again, the Shapiro-Wilk test revealed the values were not normally distributed, thus we calculated the Spearman correlation coefficient, which resulted in a  $\rho$  value of 0.744, indicating a strong positive relationship. Thus, answering **RQ3.5**, we now know that there is a strong uphill relationship between total memory usage and DRAM energy consumption. The most memory used over a program's lifecyle, the more DRAM energy consumption is spent.

There seems to be in fact a clear relation between the DRAM energy and total memory used, where a lower memory usage value leads to less energy consumed. Since the opposite was observed for peak memory usage (i.e., almost no relation with DRAM energy), these results seem to indicate that, it might be more energy efficient to store high amounts of memory at once and releasing it right afterwards than continuous memory usage throughout the execution.

### 2.4.4. Energy vs. Time vs. Memory

There are many situations where a software engineer has to choose a particular software language to implement his algorithm according to functional or

Table 6: Pareto optimal sets for different combination of objectives.

Time & Memory	Energy & Time
$C \bullet Pascal \bullet Go$	С
Rust $\bullet$ C++ $\bullet$ Fortran	Rust
Ada	C++
	Ada
Haskell • $C#$	Java
Swift $\bullet$ PHP	Pascal • Chapel
F# • Racket • Hack • Python	$Lisp \bullet Ocaml \bullet Go$
JavaScript • Ruby	Fortran • Haskell • C#
Dart • TypeScript • Erlang	$\operatorname{Swift}$
$JRuby \bullet Perl$	Dart • F#
Lua	JavaScript
	Racket
	TypeScript $\bullet$ Hack
	PHP
	Erlang
	Lua • JRuby
	Ruby

Energy & Memory	Energy & Time & Memory
C • Pascal	$C \bullet Pascal \bullet Go$
Rust $\bullet$ C++ $\bullet$ Fortran $\bullet$ Go	Rust $\bullet$ C++ $\bullet$ Fortran
Ada	Ada
	Java • Chapel • Lisp • Ocaml
$OCaml \bullet Swift \bullet Haskell$	Swift • Haskell • C#
C# ● PHP	$\mathrm{Dart} \bullet \mathrm{F} \# \bullet \mathrm{Racket} \bullet \mathrm{Hack} \bullet \mathrm{PHP}$
$ \text{Dart} \bullet \text{F} \# \bullet \text{Racket} \bullet \text{Hack} \bullet \text{Python} $	
JavaScript • Ruby	TypeScript • Erlang
TypeScript	Lua • JRuby • Perl
Erlang $\bullet$ Lua $\bullet$ Perl	
JRuby	

non functional requirements. For instance, if he is developing software for wearables, it is important to choose a language and apply energy-aware techniques to help save battery. Another example is the implementation of tasks that run in background. In this case, execution time may not be a main concern, and they may take longer than the ones related to the user interaction.

With the fourth research question **RQ4**, we try to understand if it is possible to automatically decide what is the best programming language when considering energy consumption, execution time, and peak memory usage needed by their programs, globally and individually. In other words, if there is a "best"

programming languages for all three characteristics, or if not, which are the best in each given scenario.

To this end, we present in Table 6 a comparison of three language characteristics: energy consumption, execution time, and peak memory usage. In order to compare the languages using more than one characteristic at a time we use a multi-objective optimization algorithm to sort these languages, known as Pareto optimization [27, 28]. It is necessary to use such an algorithm because in some cases it may happen that no solution simultaneously optimizes all objectives. For our example, energy, time, and memory are the optimization objectives. In these cases, a dominant solution does not exist, but each solution is a set, in our case, of software languages. Here, the solution is called the Pareto optimal.

We used this technique, and in particular the software available at [29], to calculate different rankings for the analyzed software languages. In Table 6 we present four multi-objective rankings: time & memory, energy & time, energy & memory, and energy & time, & memory. For each ranking, each line represents a Pareto optimal set, that is, a set containing the languages that are equivalent to each other for the underlying objectives. In other words, each line is a single rank or position. A single software language in a position signifies that the language was clearly the best for the analyzed characteristics. Multiple languages in a line imply that a tie occured, as they are essentially similar; yet ultimately, the languages lean slightly towards one of the objectives over the other as a slight trade-off.

The most common performance characteristics of software languages used to evaluate and choose them are execution time and memory usage. If we consider these two characteristics in our evaluation, C, Pascal, and Go are equivalent. However, if we consider energy and time, C is the best solution since it is dominant in both single objectives. If we prefer energy and memory, C and Pascal constitute the Pareto optimal set. Finally, analyzing all three characteristics, this scenario is very similar as for time and memory.

It is interesting to see that, when considering energy and time, the sets are usually reduced to one element. This means, that it is possible to actually decide which is the best language. This happens possibly because there is a mathematical relation between energy and time and thus they are usually tight together, thus being common that a language is dominant in both objectives at the same time. However, there are cases where this is not true. For instance, for Pascal and Chapel it is not possible to decide which one is the best as Pascal is better in energy and memory use, but worse in execution time. In these situations the developer needs to intervene and decide which is the most important aspect to be able to decide for one language.

It is also interesting to note that, when considering memory use, languages such as Pascal tend to go up in the ranking. Although this is natural, it is a difficult analysis to perform without information such as the one we present.

Given the information presented in Table 6 we can try to answer **RQ4**: Can we automatically decide what is the best software language considering energy, time, and memory usage? If the developer is only concerned with execution time and energy consumption, then yes, it is almost always possi-

ble to choose the best language. Unfortunately, if memory is also a concern, it is no longer possible to automatically decide for a single language. In all the other rankings most positions are composed by a set of Pareto optimal languages, that is, languages which are equivalent given the underlying characteristics. In these cases, the developer will need to make a decision and take into consideration which are the most important characteristics in each particular scenario, while also considering any fuctional/non-functional requirements necessary for the development of the application. Still, the information we provide in this paper is quite important to help group languages by equivalence when considering the different objectives. For the best of our knowledge, this is the first time such work is presented. Note that we provide the information of each individual characteristic in Table 4 so the developer can actually understand each particular set (we do not show such information in Table 6 to avoid cluttering the paper with to many tables with numbers).

### 3. Energy Analysis on a Chrestomathy Program Repository

The computer language benchmark game was created with the main goal of comparing the execution time of different software languages. Thus, in CLBG, software developers submit solutions that use all advanced mechanisms of the language with the single purpose of implementing a very fast solution (provided that solutions follow a predefined algorithm).

The fastest solution to a problem, however, may not represent the usual programming practices followed by the programmers within the respective languages. For example, the algorithms required by CLBG do not consider lazy evaluation since this evaluation mechanism is only supported by a limited number of languages (which in turn can execute non-lazy code). As a consequence, languages like Haskell and OCaml cannot use lazy evaluation to save work, thus (potentially) providing faster solutions.

In this section we consider the programming chrestomathy repository *Rosetta Code* [30]. This repository<sup>4</sup> was created to gather solutions to the same (programming) task in as many different languages as possible. It has a large choice of programming problems across many languages: considering almost 900 tasks throughout of 700 languages!

In a clear distinction when compared to CLBG, the purpose of *Rosetta Code* is to demonstrate similarities and differences among languages, and by doing so to to support a programmer with a background in one approach to a problem in learning another. Indeed, if a programmer is trained or has instruction in one programming language or programming approach, by reading comparable solutions to a problem in a different language or using a different programming approach can aid him in understanding such new language or approach.

When compared to CLGB, Rosetta Code also does not force any particular algorithm, rule or implementation style for a solution. Actually, the repository

 $<sup>^4 {\</sup>tt http://www.rosettacode.org/wiki/Rosetta\_Code}$ 

makes available multiple solutions to the same problem within the same programming language. Such solutions may use, e.g., different constructions provided by the language: in C++ there are implementations based on *Templates*, and also others using standard C-like solutions. This also happens in object-oriented languages, where in sorting algorithms some solutions use static-arrays and others use collections.

Additionally, while CLBG provides unit tests and their expected output for each of the tasks, *Rosetta Code* does not, often times even only containing programming snippets which are not executable.

In the next section, we describe in detail the study that we have designed and conducted in order to compare the energy efficiency of programming languages using programs from *Rosetta Code* as our code base.

### 3.1. Design and Execution

The commendable effort put into the creation and maintenance of *Rosetta Code* has resulted in the compilation of programs written in circa 700 different programming languages, to solve nearly 900 programming tasks.<sup>5</sup>

For comparability, we have restricted our study to the same 27 languages that were represented in the CLBG repository.

In order to decide which tasks to consider in our analysis, we started by sorting all the available tasks by their (decreasing) number of languages for which *Rosetta Code* provides at least one solution. We found 51 tasks with at least 20 implementations in different languages, having preliminarily excluded the remaining ones. We decided not to consider tasks with less than 20 languages as this would hinder the representativeness of the task among languages.

Since we need to be able to compare implementations (regarding, e.g., the energy they use) we then analyzed each of the 51 tasks by hand to choose the ones that implement some kind of algorithm. We ended up choosing tasks such as the computation of the Fibonacci number or the merge sort algorithm and discarded generic tasks such the ones showing how to implement loops or "hello world" like programs. From this manual inspection, we marked 7 tasks as interesting to further analyze and 20 other as possibly interesting. The 7 tasks included in the first category implement algorithms that are time and thus (potentially) energy consuming. The 20 tasks in the second category, although implementing some kind of well-known algorithm, tend to be too fast to get interesting energy and time readings. Nevertheless, to have a more representative set of tasks we explored two of these programs, too. The remaining tasks were excluded either because they did not implemented something comparable among languages or because the computations were too trivial. The final set of nine tasks is shown in Table 7.

Although the programming tasks we ended up selecting all had solutions in (at least) 20 different programming languages, still we were not able to consider

 $<sup>^5</sup>$ Even if, of course, there does not necessarily exist a solution for every of the 700 languages in each of the 900 tasks.

Table 7: Rosetta Code chosen set of programs.

Benchmark	Description	Input
MergeSort	To sort a collection of integers using merge sort	10k random integers
QuickSort	To sort a collection of integers using quick sort	10k random integers
Hailstone	Generate the hailstone sequence for specific numbers	*Rosetta
Fibonacci	Compute Fibonacci number	fib(47)
Ackermann	Compute the Ackermann Function	*Rosetta
N-Queens Problem	Solve the n-queens puzzle	12-queens
100-doors	Solve the 100 doors problem	*Rosetta
Remove duplicates	Remove duplicated elements in a sequence	2 <sup>17</sup> random elements
Sieve of Eratosthenes	Compute algorithm that finds the prime numbers up to a given integer	10k

all such solutions. In some cases, solutions required deprecated libraries, or libraries of which we are unaware of despite our best effort. In other cases, the implementations were incomplete, did not compile, or had incorrect solutions. The final set of languages to be evaluated for each programming task that we considered is shown in Table 8, along with the running totals for each language and for each task.

When presented with a choice of different implementations for a given language, we chose the algorithm or implementation most similar to all the other remaining implementations for that given task. Additionally, as we also wanted to be as less intrusive as possible, we tried to avoid as much as possible changing any original code. Thus some implementations were discarded because they required a complete rewrite of the code.

For every solution utilizable in each programming language, we then needed to define unit tests, normalize the I/O, and make the implementations executable e.g., by adding a main function.

The units tests needed to be sufficiently complex to significantly exercise the corresponding implementations, but not too much so that they would not terminate, or cause run-time overflows. As shown by our ranking in Section 2.4, we need to be very careful when selecting the inputs as some languages can finish 79.58x slower and eventually requiring limited computing resources. As some solutions had hard-coded executions, and others read from files, we needed to normalize this aspect of execution for all programming languages. The inputs are shown in the top-right column in Table 7. In some cases, the input is stated as \*Rosetta, meaning that the input is based on the specific task defined on the

Table 8: Rosetta Code chosen set of languages for each task.

	MergeSort	QuickSort	Hailstone	Fibonacci	Ackermann	N-Queens	100-doors	Remove-duplicates	Sieve-of-Eratosthenes	Total
(c) Ada		,	$\checkmark$	<b>√</b>	<b>√</b>		$\checkmark$	,	$\checkmark$	5
(c) C	✓	$\checkmark$	<b>√</b>	<b>√</b>	$\checkmark$	$\checkmark$	<b>√</b>	<b>√</b>	,	8
(c) C++			<b>√</b>	<b>√</b>	<b>√</b>		<b>√</b>	<b>√</b>	<b>√</b>	6 3
(c) Chapel (i) Dart		/	<b>√</b>	<b>√</b>	V	/			<b>V</b>	6
(v) Erlang		<b>V</b>	<b>V</b>	<b>V</b>	./	<b>v</b>	<b>V</b>	./	<b>V</b>	8
(c) Fortran	*	V	<b>v</b>	<b>v</b>	V	./	<b>v</b>	V	V	$\frac{3}{4}$
(c) Go	/	1	<b>V</b>	\ \	1	•	•	1	<b>√</b>	7
(c) Haskell	\ \ \	· ✓	<b>√</b>	· /	· ✓	<b>√</b>		•	· ✓	7
(v) Java	\ \ \	· ✓	✓	<ul><li>✓</li></ul>	·	<ul><li>✓</li></ul>	$\checkmark$	$\checkmark$	<ul><li>✓</li></ul>	8
(i) JavaScript	<b>√</b>	$\checkmark$	$\checkmark$	$\checkmark$		$\checkmark$	$\checkmark$	$\checkmark$		7
(v) Lisp	✓	$\checkmark$		$\checkmark$					$\checkmark$	4
(i) Lua	✓	$\checkmark$	$\checkmark$	$\checkmark$	$\checkmark$		$\checkmark$	$\checkmark$	$\checkmark$	8
(c) OCaml	✓	$\checkmark$	$\checkmark$	$\checkmark$	$\checkmark$		$\checkmark$		$\checkmark$	7
(c) Pascal	✓	$\checkmark$	$\checkmark$	$\checkmark$		$\checkmark$	$\checkmark$		$\checkmark$	7
(i) Perl	✓	$\checkmark$	$\checkmark$	$\checkmark$	$\checkmark$	$\checkmark$	$\checkmark$	$\checkmark$	$\checkmark$	9
(i) PHP	<b>√</b>	✓		<b>√</b>	$\checkmark$		<b>√</b>	<b>√</b>	$\checkmark$	7
(i) Python	<b>√</b>	V	<b>√</b>	V	,	$\checkmark$	$\checkmark$	V		7
(v) Racket	<b>√</b>	V	$\checkmark$	<b>√</b>	$\checkmark$	,		<b>√</b>	$\checkmark$	7
(i) Ruby	<b>√</b>	<b>√</b>	$\checkmark$	<b>√</b>	,	<b>√</b>	$\checkmark$	<b>√</b>	<b>√</b>	8
(c) Rust	1.0	√ 17	10	√ 01	<b>√</b>	<b>√</b>	1 5	<b>√</b>	√ 17	8
Total	16	17	18	21	13	11	15	13	17	142

Rosetta Code site.

We have also confirmed that all solutions for the same task produced the correct output, and those which did not were discarded (this was, for example, the case of the C implementation for the Sieve of Eratosthenes).

The result of our process of selecting and normalizing all implementations is a curated repository. This curated repository, together with scripts to execute each program, are publicly available for others to use<sup>6</sup>. In order to execute this study, we used the same compilers, energy measurement benchmark, and same desktop machine as detailed in Section 2.2.

<sup>&</sup>lt;sup>6</sup>https://github.com/greensoftwarelab/RosettaExamples

In the next section, we present and analyze the results we obtained when executing our study.

### 3.2. Analysis and Discussion

This section presents the results of energy consumption and runtime execution for each of the nine  $Rosetta\ Code$  tasks that we selected.

For each task, we include a table ordering the languages by the energy consumption from lowest (more energy efficient) to highest (less energy efficient). We recall that both the energy, presented in Joules, and the execution time, presented in milliseconds, for each task, is the average of ten measurements. Tables 9, 10 and 11 contain such results.

In the remainder of this section, we analyze, one by one and in detail, the results we believe have the most profound impact when compared to our earlier ranking based on the CLBG.

Looking at the results for the sorting algorithms (merge and quicksort, presented in Table 9) we can see that Java is not performing as well as before. In fact, while most imperative implementations use the same array as the data structure to store the original and the sorted list of integer numbers (which is obtained by changing elements among positions), the Java implementations in this repository use a more OO-based approach: they use (List) collections, and build new structures which are dynamically populated with sorted elements using add methods. This overhead does influence the performance of Java. We can also see surprising differences between different sorting algorithm implementations: both Pascal and PHP solutions are very efficient performing quicksort, which is not replicated by the merge sort implementations. For these two languages, the merge sort implementations use additional temporary arrays for merging.

For the (exponential) Fibonacci problem, whose results are presented in Table 9, and although we were careful defining test cases so that all implementations would execute in a timely manner, there is one language - Python - that could not terminate (within a 24 hour timeout!) for the defined input. While there are small differences between this specific ranking and the overall CLBG one, the four most efficient solutions - Ada, Rust, C, C++ - are the same and do conclude the task very quickly and efficiently.

The results of the four tasks shown in Table 10 also generally follow the CLBG-based ranking. The most energy inefficient languages in our earlier ranking - Ruby, Python, Perl - also appear in the bottom of the individual rankings. This also occurs in the other individual rankings in Tables 9 and 11. C wins in three of these four tasks, and ranks third in the Remove-duplicates task. The Remove-duplicates task, however, does not require the sorting of the resulting elements. Thus, most languages do not sort the result, while the implementations in C, C++, Erlang and Java produce a sorted result. Obviously, this extra work influences both energy and time consumption. In this task, Java is once again penalized by the usage of multiple collections (List and Set!).

For the Sieve of Eratosthenes, the results presented in Table 11 are also aligned with the results obtained with CLBG. A remarkable outlier, however, is

observed for the Chapel implementation: although it is very well ranked based on CLBG, it is the most inefficient language for this task! In spite of our best effort in trying to understand this corner case, we believe it deserves a more detailed study of its own, that we leave for future reference, and ideally with the involvement of an expert of Chapel. Naturally, we have confirmed that the algorithm implemented in Chapel is the correct one, and so, the result it produces is also correct.

When globally considering all tasks, we can see that the C programming language is yet again generally the most energy efficient language and also the fastest. As shown in the CLBG-based ranking, the compiled languages are also the best performing ones, whilst the interpreted ones are handicapted by their execution mechanisms. In fact, for most of the tasks, the languages follow the CLBG ranking. There are, however, specific implementations/languages that are penalized by poor implementations available in the *Rosetta Code*, and also by the chosen algorithm and used data structures.

Table 9: Results for: MergeSort, QuickSort, Hailstone and Fibonacci

MergeSort		
	Energy	Time
(c) C	0.03	6
(c) Rust	0.03	7
(c) Go	0.04	6
(c) OCaml	0.08	9
(v) Lisp	0.26	16
(c) Haskell	0.29	18
(c) Pascal	0.52	46
(i) Ruby	0.63	53
(i) Lua	0.68	54
(i) JavaScript	0.72	61
(i) Perl	0.72	60
(i) Python	1.14	86
(v) Java	1.43	83
(i) PHP	3.03	254
(v) Racket	5.86	392

QuickSort		
	Energy	Time
(c) Pascal	0.02	3
(c) C	0.02	4
(c) Rust	0.03	6
(c) Go	0.05	9
(c) OCaml	0.09	9
(i) PHP	0.23	20
(v) Lisp	0.25	18
(i) Lua	0.26	23
(c) Haskell	0.29	20
(i) Perl	0.32	28
(i) Ruby	0.61	45
(i) Python	0.73	61
(i) JavaScript	0.78	60
(v) Java	1.49	87
(v) Erlang	1.50	101
(i) Dart	1.70	114
(v) Racket	2.24	169

Hailstone		
	Energy	Time
(c) C	0.27	29
(c) Pascal	0.34	16
(c) Ada	0.46	22
(c) Fortran	0.65	34
(c) Go	0.68	31
(c) OCaml	0.68	32
(c) Rust	0.91	39
(c) C++	1.78	78
(i) JavaScript	2.76	119
(v) Java	4.12	160
(v) Racket	6.28	284
(i) Dart	7.08	293
(c) Haskell	7.99	309
(v) Erlang	16.50	696
(i) Ruby	18.35	776
(i) Lua	22.47	987
(i) Python	46.42	1896
(i) Perl	67.27	2771

•		
Fibonacci		
	Energy	Time
(c) Ada	32.12	2477
(c) Rust	61.94	4704
(c) C	70.91	5241
(c) C++	82.78	6136
(c) Chapel	84.34	6126
(c) OCaml	105.22	8555
(v) Java	108.36	8325
(c) Go	150.51	11172
(c) Pascal	152.08	11822
(c) Fortran	185.45	14742
(i) Dart	251.70	18531
(v) Racket	275.15	21627
(i) JavaScript	311.22	22352
(v) Lisp	497.41	40442
(v) Erlang	799.22	62462
(c) Haskell	2068.83	143187
(i) PHP	2360.63	171315
(i) Lua	3816.43	290291
(i) Ruby	9657.99	663070
(i) Perl	14380.33	1010606
(i) Python	$\infty$	$\infty$

Table 10: Results for: Ackermann, N-queens, 100-doors and Remove-duplicates

Ackermann		
	Energy	Time
(c) C	0.00	1
(c) Chapel	0.01	2
(c) Ada	17.79	1349
(c) OCaml	26.37	1922
(c) Rust	41.69	1726
(c) C++	58.18	1345
(c) Haskell	178.49	9036
(v) Racket	237.24	15421
(c) Go	275.78	21421
(v) Erlang	290.60	21110
(i) PHP	3215.77	207815
(i) Lua	5316.18	180432
(i) Perl	14475.82	1008595

N-queens		
	Energy	Time
(c) C	0.05	4
(c) Fortran	0.10	10
(c) Pascal	0.56	53
(v) Java	2.15	167
(i) Dart	2.90	224
(c) Haskell	2.90	204
(c) Rust	4.53	384
(i) JavaScript	8.22	574
(i) Ruby	19.18	1412
(i) Perl	41.23	2881
(i) Python	111.37	7401

100-doors		
	Energy	Time
(c) C	0.01	1
(c) C++	0.09	10
(c) Fortran	0.35	34
(c) OCaml	0.85	69
(v) Java	1.14	67
(i) Dart	1.20	83
(i) JavaScript	1.59	107
(i) PHP	6.95	422
(c) Pascal	7.39	530
(c) Ada	13.88	1193
(i) Perl	17.54	1217
(i) Ruby	33.02	2513
(v) Erlang	35.42	2267
(i) Python	63.58	4445
(i) Lua	108.23	9188

Remove-duplicates		
	Energy	Time
(c) Rust	0.01	1
(c) C++	0.12	5
(c) C	0.14	10
(c) Go	0.32	13
(i) Lua	0.51	21
(i) Perl	1.31	53
(i) JavaScript	1.73	73
(v) Erlang	2.36	96
(v) Java	2.96	214
(i) PHP	2.99	121
(i) Python	4.93	206
(i) Ruby	6.13	259
(v) Racket	7.54	318

Table 11: Results for: Sieve of Eratosthenes

Sieve of Eratosthenes		
	Energy	Time
(c) Pascal	0.02	3
(c) C++	0.03	3
(c) Rust	0.03	4
(c) OCaml	0.05	7
(c) Ada	0.06	8
(c) Haskell	0.10	13
(c) Go	0.11	10
(v) Lisp	0.15	11
(i) PHP	0.30	22
(i) Ruby	0.51	42
(i) Perl	0.64	49
(i) Lua	0.69	37
(v) Java	1.64	89
(v) Racket	1.97	148
(i) Dart	1.98	133
(v) Erlang	2.36	162
(c) Chapel	2280.27	174549

Having produced individual energy-sorted rankings for each of the 9 tasks we considered, we now wish to produce an overall language ranking so that we can compare the ranks of languages in a performance-tailored program corpus (the CLBG) to one more oriented to program comprehension (the *Rosetta Code*). To produce such overall ranking we use the Schulze method [31] to agregate

the results of the individual rankings in Tables 9, 10 and 11 into a combined one. We needed to use a different method to produce this ranking, compared to the CLBG one, because the range of values is very large and the number of implementation differ much more between tasks. Table 12 shows the *Rosetta Code* overall ranking that we obtained.

Table 12: Rosetta Code global ranking based on Energy

Rosetta Code Global Ranking	
Position	Language
1	С
2	Pascal
3	Ada
4	Rust
5	C++, Fortran
6	Chapel
7	OCaml, Go
8	Lisp
9	Haskell, JavaScript
10	Java
11	PHP
12	Lua, Ruby
13	Perl
14	Dart, Racket, Erlang
15	Python

This new ranking is similar to the earlier one. The top six languages in CLBG continue to be in the top five this new ranking, with the exception of Java. As we discussed before the implementations in Java rely on the widely used Java Collection Framework, which require more work when compared to imperative-based solutions that use static arrays. We can also see that the Chapel language also dropped in our *Rosetta Code* ranking.

These results also show that interpreted languages like PHP, Lua, Ruby, Perl, Python continue at the bottom being the least energy efficient software languages.

#### 3.3. Conclusions

As expected, the fact that one specific solution uses a different, more efficient approach to solve a task did influence the results of our study and the ranking of the different languages. This occurs in two situations: i) the requirements for a task on *Rosetta Code* are not completely defined; thus, there are solutions that perform work that is not specified (for example, sorting the list after removing duplicates); and ii) some solutions that use additional temporary data structure which also force additional computational work to be performed.

In the new study that we have designed and conducted, we use the most natural and understandable solutions available in *Rosetta Code*, and we did not change the program's repository: as discussed in previous sections only strictly necessary editions (such as adding test cases or main functions) were performed on programs. If we were forcing the different implementations for a task to perform exactly the same algorithm, we were essentially re-doing the CLBG-based study. This could easily be done, for example in the sorting tasks, by

adding a solution in C that sort dynamically linked lists, instead of sorting the original array, but diverges from our intentions here.

Finally, we are analyzing the energy consumption of programming languages by using to different repositories: one tailored to analyze performance of languages and other more program comprehension purposes. As expected our results show both similarities and differences in the rankings.

### 4. Threats to Validity

The goal of our study was to both measure and understand the energetic behavior of several programming languages, allowing us to bring about a greater insight on how certain languages compare to each other mainly in terms of energy consumption, but also performance and memory. We present in this section some threats to the validity of our study, divided into four categories [32], namely: conclusion validity, internal validity, construct validity, and external validity.

Conclusion Validity. From our experiment it is clear that different programming paradigms and even languages within the same paradigm have a completely different impact on energy consumption, time, and memory. We also see interesting cases where the most energy efficient is not the fastest, and believe these results are useful for programmers. For a better comparison, we not only measured CPU energy consumption but also DRAM energy consumption. This allowed us to further understand the relationship between DRAM energy consumption and peak and total memory usage, while also understanding the behavior languages have in relation the energy usage derived from the CPU and DRAM. Additionally, the way we grouped the languages is how we consider the most natural to compare languages (by programming paradigm, and how the language is executed). Thus, this was the chosen way to present the data in the paper. Nevertheless, all the data is available and any future comparison groups such as ".NET languages" or "JVM languages" can be very easily analyzed.

Internal Validity. This category concerns itself with what factors may interfere with the results of our study. When measuring the energy consumption of the various different programming languages, other factors alongside the different implementations and actual languages themselves may contribute to variations, i.e. specific versions of an interpreter or virtual machine. To avoid this, we executed every language and benchmark solution equally. In each, we measured the energy consumption (CPU and DRAM), execution time, and peak and total memory 10 times, removed the furthest outliers, and calculated the median, mean, standard deviation, min, and max values. This allowed us to minimize the particular states of the tested machine, including uncontrollable system processes and software. However, the measured results are quite consistent, and thus reliable. In addition, the used energy measurement tool has also been proven to be very accurate. Note also the settings used for both CLBG and Rosetta was exactly the same. Indeed we copied the settings used for CLBG and used them with the Rosetta tasks.

Construct Validity. In the first study we analyzed 27 different programming languages, each with roughly 10 solutions to the proposed problems, totaling out to almost 270 different cases. These solutions were developed by experts in each of the programming languages, with the main goal of "winning" by producing the best solution for performance time. While the different languages contain different implementations, they were written under the same rules, all produced the same exact output, and were implemented to be the fastest and most efficient as possible. Having these different yet efficient solutions for the same scenarios allows us to compare the different programming languages in a quite just manner as they were all placed against the same problem. Albeit certain paradigms or languages could have an advantage for certain problems, and others may be implemented in a not so traditional sense. Nevertheless, there is no basis to suspect that these projects are best or worst than any other kind we could have used. In any case, the second set of programs we used (from the Rosetta Code) has no restrictions which means the programs may be written using more common dialects of each language (e.g. the use of lazyness in Haskell or external libraries in Python). This repository has however other limitations such as the fact that anyone can submit a solution without any time of validation. Nevertheless, for each task we used we chose the closest implementation to the remaining ones so we could have comparable implementation. We have also compared the results of each implementation guaranteeing they are correct.

External Validity. We concern ourselves with the generalization of the results. The obtained solutions were the best performing ones at the time we set up the study. As the CLBG is an ongoing "competition", we expect that more advanced and more efficient solutions will substitute the ones we obtained as time goes on, and even the languages' compilers might evolve. Thus this, along with measurements in different systems, might produce slightly different resulting values if replicated. Nevertheless, unless there is a huge leap within the language, the comparisons might not greatly differ. Indeed, when running the second experiment with the programs from the Rosetta Code the results from the first experiment are somewhat similar. For instance, the type of language and the type of execution does not influence the ranking. Nevertheless, there are some variations in the final ranking. In any case, the actual approach and methodology we used also favors easy replications. This can be attributed to the CLBG containing most of the important information needed to run the experiments, these being: the source code, compiler version, and compilation/execution options. Thus we believe these results can be further generalized, and other researchers can replicate our methodology for future work.

### 5. Related Work

The work presented in this paper extends previous work in [20] and [33]. In this extended version, an analysis on total memory usage was performed to better understand the relationship between continuous memory usage and

DRAM energy consumption. Additionally, we replicated our study on a different repository, the *Rosetta Code* chrestomathy repository. This not only allowed us to validate our previous programming language energy ranking using the CLBG, but also to understand how different are the results of programs on a repository for performance based benchmarking and a repository for learning and comprehensibility.

The CLBG benchmark solutions have already been used for validation purpose by several research works. Among other examples, CLGB was used to study dynamic behavior of non-Java JVM languages [34], to analyze dynamic scripting languages [35] and compiler optimizations [36], or even to benchmark a JIT compiler for PHP [37]. At the best of our knowledge, CLGB was only used once for energy consumption analysis. In [17], the authors used the provided Haskell implementations, among other benchmarks, to analyze the energy efficiency of Hakell programs from strictness and concurrency perspectives, while also analyzing the energy influence of small implementation changes. The authors of [4] also used CLBG to compare JavaScript, Java, and C++ in an Android setting. A similar study using the Rosetta Code repository was performed [38], where the authors looked at the energy-delay implications on 14 programming languages, on three different computing platforms. They too produced very similar results to ours.

While several works have shown indications that a more time efficient approach does not always lead to the most energy efficient solution [17, 15, 16, 18, 2, 4], these results were not the intended focus nor main contribution, but more of a side observation per se. We focused on trying to understand and directly answer this question of how energy efficiency and time relate.

Nevertheless, the energy efficiency in software problem has been growing in interest in the past few years. In fact, studies have emerged with different goals and in different areas, with the common vision of understanding how development aspects affect the energy consumption in diversified software systems. For instance, for mobile applications, there are works focused on analyzing the energy efficiency of code blocks [39, 40], or just monitoring how energy consumption evolves over time [41]. Other studies aimed at a more extensive energy consumption analysis, by comparing the energy efficiency of similar programs in specific usage scenarios [13, 11], or by providing conclusions on the energy impact of different implementation decisions [42]. Several other works have shown that several factors, such as different design patterns [6, 7], coding practices [15, 17, 8, 9], and data structures [2, 24, 3, 43], actually have a significant influence in the software's energy efficiency.

### 6. Conclusions

In this paper, we present a series of systematic comparisons over the energy efficiency of 27 well-known software languages. These comparisons take as their code base programs from popular software repositories such as *The Computer Language Benchmarks Game* or *Rosetta Code*.

We were able to show which were the most energy efficient software languages, execution types, and paradigms across 19 different benchmark problems. We were also able to relate execution time and memory consumption to energy consumption to understand not only how memory usage affects energy consumption, but also how time and energy relate. This allowed us to understand if a faster language is always the most energy efficient. As we saw, this is not always the case.

Finally, as often times developers have limited resources and may be concerned with more than one objective, or efficiency characteristic, we established rankings of the best/worst languages according to a combination of different objectives.

Our work helps contribute another stepping stone in bringing more information to developers to allow them to become more energy-aware when programming.

### Acknowledgments

We would like to thank Luís Cruz (University of Porto) for the help that he provided. This work is financed by the ERDF – European Regional Development Fund through the Operational Programme for Competitiveness and Internationalisation - COMPETE 2020 Programme within project POCI-01-0145-FEDER-006961, and by National Funds through the Portuguese funding agency, FCT - Fundação para a Ciência e a Tecnologia within project POCI-01-0145-FEDER-016718 and UID/EEA/50014/2013. The first and second authors are also sponsored by FCT grants SFRH/BD/112733/2015 and SFRH/BD/132485/2017, respectively.

#### References

- G. Pinto, F. Castor, Y. D. Liu, Mining questions about software energy consumption, in: Proc. of the 11th Working Conf. on Mining Software Repositories, ACM, 2014, pp. 22–31.
- [2] R. Pereira, M. Couto, J. Saraiva, J. Cunha, J. P. Fernandes, The Influence of the Java Collection Framework on Overall Energy Consumption, in: Proc. of the 5th Int. Workshop on Green and Sustainable Software, GREENS '16, ACM, 2016, pp. 15–21.
- [3] S. Hasan, Z. King, M. Hafiz, M. Sayagh, B. Adams, A. Hindle, Energy profiles of java collections classes, in: Proc. of the 38th Int. Conf. on Software Engineering, ACM, 2016, pp. 225–236.
- [4] W. Oliveira, R. Oliveira, F. Castor, A study on the energy consumption of android app development approaches, in: Proceedings of the 14th International Conference on Mining Software Repositories, IEEE Press, 2017, pp. 42–52.
- [5] D. Li, W. G. J. Halfond, An investigation into energy-saving programming practices for android smartphone app development, in: Proceedings of the 3rd International Workshop on Green and Sustainable Software (GREENS), 2014.

- [6] C. Sahin, F. Cayci, I. L. M. Gutierrez, J. Clause, F. Kiamilev, L. Pollock, K. Winbladh, Initial explorations on design pattern energy usage, in: Green and Sustainable Software (GREENS), 2012 1st Int. Workshop on, IEEE, 2012, pp. 55–61.
- [7] M. Linares-Vásquez, G. Bavota, C. Bernal-Cárdenas, R. Oliveto, M. Di Penta, D. Poshyvanyk, Mining energy-greedy api usage patterns in android apps: an empirical study, in: Proc. of the 11th Working Conf. on Mining Software Repositories, ACM, 2014, pp. 2–11.
- [8] C. Sahin, L. Pollock, J. Clause, How do code refactorings affect energy usage?, in: Proc. of 8th ACM/IEEE Int. Symposium on Empirical Software Engineering and Measurement, ACM, 2014, p. 36.
- [9] R. Pereira, T. Carção, M. Couto, J. Cunha, J. P. Fernandes, J. Saraiva, Helping programmers improve the energy efficiency of source code, in: Proc. of the 39th Int. Conf. on Soft. Eng. Companion, ACM, 2017.
- [10] S. A. Chowdhury, A. Hindle, Greenoracle: estimating software energy consumption with energy measurement corpora, in: Proceedings of the 13th International Conference on Mining Software Repositories, MSR, 2016, 2016, pp. 49–60.
- [11] R. Jabbarvand, A. Sadeghi, J. Garcia, S. Malek, P. Ammann, Ecodroid: An approach for energy-based ranking of android apps, in: Proc. of 4th Int. Workshop on Green and Sustainable Software, GREENS '15, IEEE Press, 2015, pp. 8–14.
- [12] S. Hao, D. Li, W. G. J. Halfond, R. Govindan, Estimating mobile application energy consumption using program analysis, in: Proc. of the 2013 Int. Conf. on Software Engineering, ICSE '13, IEEE Press, 2013, pp. 92–101.
- [13] M. Couto, P. Borba, J. Cunha, J. P. Fernandes, R. Pereira, J. Saraiva, Products go green: Worst-case energy consumption in software product lines, in: Proceedings of the 21st International Systems and Software Product Line Conference - Volume A, SPLC '17, ACM, 2017, pp. 84–93.
- [14] T. Yuki, S. Rajopadhye, Folklore confirmed: Compiling for speed= compiling for energy, in: Languages and Compilers for Parallel Computing, Springer, 2014, pp. 169–184.
- [15] G. Pinto, F. Castor, Y. D. Liu, Understanding energy behaviors of thread management constructs, in: Proc. of the 2014 ACM Int. Conf. on Object Oriented Programming Systems Languages & Applications, ACM, 2014, pp. 345–360.
- [16] A. E. Trefethen, J. Thiyagalingam, Energy-aware software: Challenges, opportunities and strategies, Journal of Computational Science 4 (6) (2013) 444 449.
- [17] L. G. Lima, G. Melfe, F. Soares-Neto, P. Lieuthier, J. P. Fernandes, F. Castor, Haskell in Green Land: Analyzing the Energy Behavior of a Purely Functional Language, in: Proc. of the 23rd IEEE Int. Conf. on Software Analysis, Evolution, and Reengineering (SANER'2016), IEEE, 2016, pp. 517–528.
- [18] S. Abdulsalam, Z. Zong, Q. Gu, M. Qiu, Using the greenup, powerup, and speedup metrics to evaluate software energy efficiency, in: Proc. of the 6th Int. Green and Sustainable Computing Conf., IEEE, 2015, pp. 1–8.

- [19] I. Gouy, The Computer Language Benchmarks Game. URL http://benchmarksgame.alioth.debian.org/
- [20] M. Couto, R. Pereira, F. Ribeiro, R. Rua, J. Saraiva, Towards a green ranking for programming languages, in: Proceedings of the 21st Brazilian Symposium on Programming Languages, SBLP, 2017, pp. 7:1–7:8, (best paper award).
- [21] M. Dimitrov, C. Strickland, S.-W. Kim, K. Kumar, K. Doshi, Intel® power governor, https://software.intel.com/en-us/articles/intel-power-governor, accessed: 2015-10-12 (2015).
- [22] M. Hähnel, B. Döbel, M. Völp, H. Härtig, Measuring energy consumption for short code paths using RAPL, SIGMETRICS Performance Evaluation Review 40 (3) (2012) 13–17.
- [23] E. Rotem, A. Naveh, A. Ananthakrishnan, E. Weissmann, D. Rajwan, Power-management architecture of the intel microarchitecture code-named sandy bridge, IEEE Micro 32 (2) (2012) 20–27.
- [24] K. Liu, G. Pinto, Y. D. Liu, Data-oriented characterization of applicationlevel energy optimization, in: Fundamental Approaches to Software Engineering, Springer, 2015, pp. 316–331.
- [25] S. Shaphiro, M. Wilk, An analysis of variance test for normality, Biometrika 52 (3) (1965) 591–611.
- [26] D. Zwillinger, S. Kokoska, CRC standard probability and statistics tables and formulae, Crc Press, 1999.
- [27] K. Deb, M. Mohan, S. Mishra, Evaluating the ε-domination based multiobjective evolutionary algorithm for a quick computation of pareto-optimal solutions., Evolutionary Computation Journal 13 (4) (2005) 501–525.
- [28] K. Deb, A. Pratap, S. Agarwal, T. Meyarivan, A fast and elitist multiobjective genetic algorithm: Nsga-ii, Trans. Evol. Comp 6 (2) (2002) 182–197.
- [29] M. Woodruff, J. Herman, pareto.py: a  $\varepsilon$  nondomination sorting routine, https://github.com/matthewjwoodruff/pareto.py (2013).
- [30] M. Mol, Rosetta Code. URL http://rosettacode.org/
- [31] M. Schulze, A new monotonic, clone-independent, reversal symmetric, and condorcet-consistent single-winner election method, Social Choice and Welfare 36 (2) (2011) 267–303. doi:10.1007/s00355-010-0475-4. URL https://doi.org/10.1007/s00355-010-0475-4
- [32] T. D. Cook, D. T. Campbell, Quasi-experimentation: design & analysis issues for field settings, Houghton Mifflin, 1979.
- [33] R. Pereira, M. Couto, F. Ribeiro, R. Rua, J. Cunha, J. P. Fernandes, J. Saraiva, Energy efficiency across programming languages: how do energy, time, and memory relate?, in: Proceedings of the 10th ACM SIGPLAN International Conference on Software Language Engineering, ACM, 2017, pp. 256–267.

- [34] W. H. Li, D. R. White, J. Singer, Jvm-hosted languages: They talk the talk, but do they walk the walk?, in: Proc. of the 2013 Int. Conf. on Principles and Practices of Programming on the Java Platform: Virtual Machines, Languages, and Tools, PPPJ '13, ACM, 2013, pp. 101–112.
- [35] K. Williams, J. McCandless, D. Gregg, Dynamic interpretation for dynamic scripting languages, in: Proc. of the 8th Annual IEEE/ACM Int. Symposium on Code Generation and Optimization, CGO '10, ACM, 2010, pp. 278–287.
- [36] V. St-Amour, S. Tobin-Hochstadt, M. Felleisen, Optimization coaching: Optimizers learn to communicate with programmers, in: Proc. of ACM Int. Conf. on Object Oriented Programming Systems Languages and Applications, OOPSLA '12, ACM, 2012, pp. 163–178.
- [37] A. Homescu, A. Şuhan, Happyjit: A tracing jit compiler for php, SIGPLAN Not. 47 (2) (2011) 25–36.
- [38] S. Georgiou, M. Kechagia, P. Louridas, D. Spinellis, What are your programming language's energy-delay implications?, in: Proceedings of the 15th International Conference on Mining Software Repositories, ACM, 2018, pp. 303–313.
- [39] M. Couto, T. Carção, J. Cunha, J. P. Fernandes, J. Saraiva, Detecting anomalous energy consumption in android applications, in: F. M. Quintão Pereira (Ed.), Programming Languages: 18th Brazilian Symposium, SBLP 2014, Maceio, Brazil, October 2-3, 2014. Proceedings, 2014, pp. 77–91.
- [40] D. Li, S. Hao, W. G. Halfond, R. Govindan, Calculating source line level energy information for android applications, in: Proc. of the 2013 Int. Symposium on Software Testing and Analysis, ACM, 2013, pp. 78–89.
- [41] F. Ding, F. Xia, W. Zhang, X. Zhao, C. Ma, Monitoring energy consumption of smartphones, in: Proc. of the 2011 Int. Conf. on Internet of Things and 4th Int. Conf. on Cyber, Physical and Social Computing, 2011, pp. 610–613.
- [42] L. Cruz, R. Abreu, Performance-based guidelines for energy efficient mobile applications, in: Proceedings of the 4th International Conference on Mobile Software Engineering and Systems, MOBILESoft '17, IEEE Press, 2017, pp. 46–57.
- [43] I. Manotas, L. Pollock, J. Clause, Seeds: A software engineer's energy-optimization decision support framework, in: Proc. of the 36th Int. Conf. on Software Engineering, ACM, 2014, pp. 503–514.